# COLLEGE OF HORTICULTURE V.C.S.G. UTTARAKHAND UNIVERSITY OF HORTICULTURE & FORESTRY

BHARSAR, PAURI GARHWAL, UTTARAKHAND - 246 123



#### Horficulture work experience - 101/102/103


Submitted to - Er. Tejas Bhoasle

Submitted by -

Susmita Rana (13011)
Bhawna Mamgain (13018)
Deepshikha Gariya (13030)
Sita Bisht (13038)
Seema Thapliyal (13042)

### Industrial training programme

## Establishment And Location Of Centre For Technology And Development



The centre for technology and development is a unit of society for economic and social studies (SESS) It is an independent organization working in the field of sustainable rural development through science and technology applications.

CTD(field station), Sahaspur,

Dehradun(Uttrakhand), was established on 1995. Low cost fruits and vegetables processing unit,

Sahaspur was established under AICP on low cost

processing and preservation of horticultural

produce(1996).

Manager- Mr. P. Bhandari
Secretary — Mr. D. Raghunandan
Operation manager — Mr. Vinod Uniyal
Production manager — Mr. Subodh Pundir



# History

- The formation of CTD with several field stations in dehradun (UK), Mandi(HP), Ukhrul(Manipur) and Kavali(AP) was catalysed by the Delhi science forum, a reputed public- interest organisation focusing on S & T policy issues with the goal of putting forward & demonstrating alternating models for sustainable development.
- The field station at Sahaspur, Dehradun continues to operate under CTD aegis while other field station have been spun-off into independent registered societies.
- CTD/SESS is a multidisciplinary group of dedicated and experienced professionals with background in engineering , natural sciences, medicine, social sciences etc.

#### **Objectives:-**

- To provide the students opportunity to develop their skills.
- Internship will increase a students sense of responsibility and good work habit.
- To build the strength and team work spirit, self confidence in the students
- The students will be able instilled with good moral value such as responsibility, commitment and truthfully and trustworthy during their training.

### Main activities:

- Promotion and handhondling of Micro and Small Enterprises
- Natural resource management
- Manufacture of FARMER's FOOD PRODUCT
- Regd. With KVIB, UCOST-TRC
- Empanelled Udyami Mitra Under Ministry of MSME, Govt. Of India

#### PRODUCTION

PRODUCT	QUANTITY
Squash	15-20ton./yr.
Jam	7-11ton. /yr.
Marmalade	3-4ton/yr.
Murabba	2-3ton/yr.
RTS	8-12ton/yr.
Pickle	6-8ton/yr.
Guava cheese	0.5-1ton/yr.



## Produce

- Squashes
- Ready to serve (RTS) drinks
- Murabba
- Pickle
- Jam
- Marmalade
- Guava cheese
- Wild apricot oil
- Almond oil
- Cannabis oil
- 🗖 Reetha shampoo
- 🗆 Fibre





# Equipments and Machines used in processing

- Pulper
- Kettle
- Homogenizer
- Bottle Filling Machines
- Boiler
- □ Fibre unit
- Wild apricot oil expression
- Plant extraction unit

#### Pulper 16 and 32 mesh





#### Kettle





## Homogenizer





## Bottle filling machine





**Automatic bottle filling machine** 

2 bottles filling machine

# Boiler











Refractometer

Hot Gun

#### Fibre unit



## Oil expression





#### Threshing cum Winnowing Machine



Preservation:-preservation is defined as the technique of extending storage life of the product without deterioration in edible quality for its future use

#### Methods of food preservation:-

#### Physical methods-

- Refrigeration
- Freezing
- Pasteurization
- Sterilization
- Drying and dehydration
- Irradiation

#### **Chemical methods**

- □ Salt
- Sugar
- Vinegar
- potassium metabisulphite
- □ Sodium benzoate

#### **fermentation**

#### Preserved raw material



#### Preparation of squash

- Mint
- Rhododendron
- Litchi
- Orange
- Mango
- Bael
- Strawberrry
- Lemon
- □ Guava
- Amla
- apricot



## Ingredients for squash making

Ingredients	Quantity
Pulp/juice	300 l
water	350ℓ
sugar	450 kg
KMS	90.0 g
flavor	100 ml
Citric acid	8 kg

#### Steps involved

# Take preserved pulp Heating of pulp to remove the preservative Addition of sugar syrup Addition of citric acid Addition of edible colour Addition of edible flavour

# **Addition of preservative** (KMS) Straining of the prepared squash with muslin cloth Filling in sterilized bottles Capping **Packing Transportation**





















#### Pickle:-

- The preservation of food in common salt or oil or vinegar is known as pickling. It is one of the most ancient method of preserving fruits and vegetables.
- Pickles are good appetizers and add to palatability of a meal. They stimulate the flow of gastric juices and thus helps in digestion.

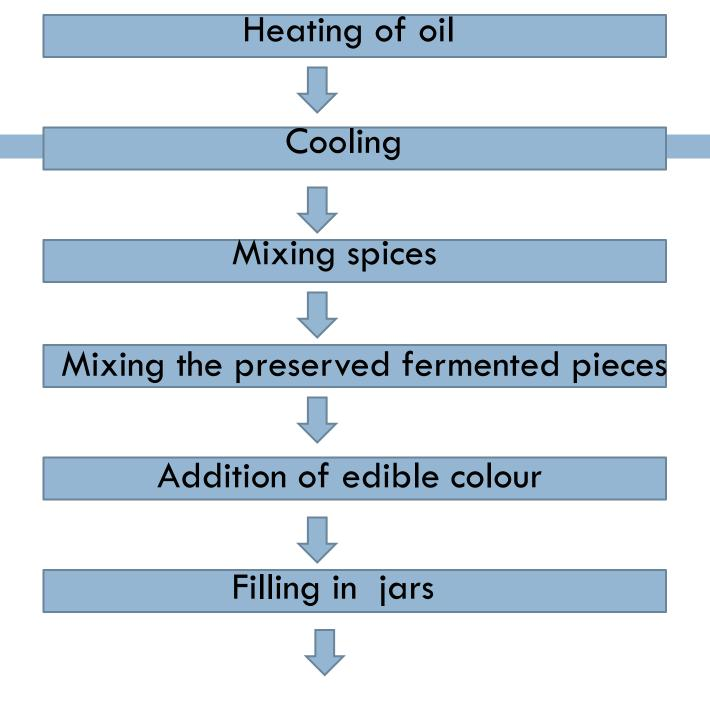
Pickling is the result of fermentation by lactic acid forming bacteria, which are generally present in large number on the surface of fresh fruits and vegetables.

- Mango Pickle
- Mushroom Pickle
- Mixed Pickle
- □ Chilli Pickle
- □ Amla Pickle
- □ Jackfruit Pickle



## Ingredients:-

Raw Material	100 kg
□ Salt	15 kg
Fenugreek	2.5 kg
Turmeric	1.5 kg
Red chilli Powder	1 kg
Clove	250 g
<ul><li>Black pepper</li></ul>	1.5 kg
Cumin	1.5 kg
<ul><li>Asafoetida</li></ul>	300 g
Mustard Oil	35 <i>l</i>
Vinegar	1 <i>l</i>
Fennel	1 kg
<ul><li>mustard seed</li></ul>	500 g



#### Capping



Labelling



Sealing



Packing



Transportation/Storage













# Mushroom Pickle (button mushroom)

#### Ingredients:-

Cumin 30g

Fennel 40g

Fenugreek 40g

Mustard oil 400ml

Acetic acid 10ml

Sugar 200g

Chilli powder 50g

Salt 250g

Spice blend 20g



## **Steps**

- □ Wash the mushrooms and dip in 1% KMS for 2-5 min.
- □ Cut the mushrooms into 4-5 pieces.
- □ Boil in salty water to remove harmful organisms.
- Spray salt, keep in cool and hygienic place for 12-24 hrs.
- Thoroughly mix all the ingredients.
- Transfer into glass jar
- □ Close with lid and set aside for 2-3 days.

#### Jam

- Jam is the product made by boiling fruit pulp with sufficient sugar to a reasonably thick consistency, firm enough to hold the fruit tissues in position.
- □ Jam contains 0.5-0.6% acid and sugar should not be more than 40 %.
- □ TSS of jam is 68-70%.

## Ingredients

Pulp

Sugar

**Pectin** 

Edible colour

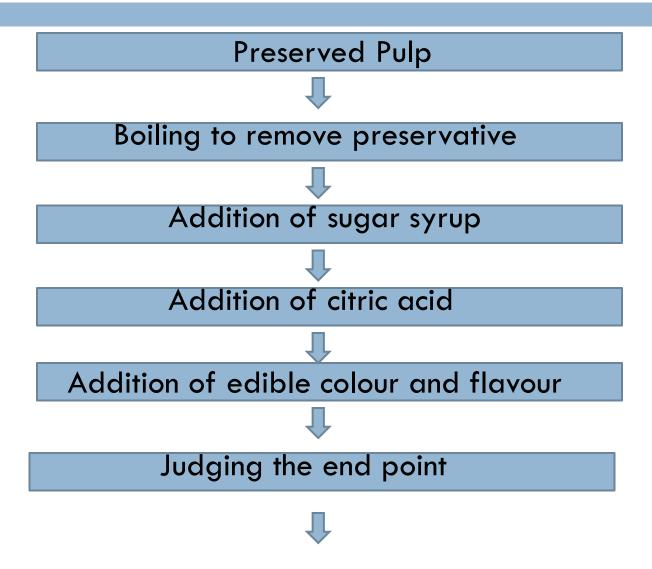
Edible flavour

Citric acid

Sodium benzoate



## Steps of preparation



#### Filling hot into sterilized bottles



Cooling



Capping



Labelling



Sealing

#### Marmalade

Products made from citrus like oranges and lemons in which shredded peels are used as suspended material.

#### Ingredients:-

- □ Pulp
- Shredded lemon peels
- Pectin
- sugar
- citric acid
- Edible colour and flavour

## Steps followed

- Washing of ripe fruits
- Peeling outer yellow portion i.e., flavado thinly
- Cutting yellow portion into shreds
- Take fruit pulp
- Boiling
- Straining the extract
- Testing for pectin content
- Addition of sugar
- Cooking to 103 105°C
- Addition of prepared shreds

- Testing for end point
- □ Cooling 82 88°C with continuous stirring
- Flavouring
- □ Filling in sterilised bottle
- Sealing
- Packaging
- Storing/transporting

### **Demonstration**







#### Guava cheese

TSS- not less than 75% Acidity- 0.2 - 0.7% Benzoic acid- 200 ppm



## Ingredients:-

- □ Pulp
- Butter/ghee
- Citric acid
- Pectin
- Sugar
- □ Salt
- Edible colour and edible flavour







## Steps

- Boil the pulp
- Mix sugar and butter/ghee
- Stir it continuously with adding butter/ghee
- Check the end point
- Add salt, flavour and colour.
- Grease the tray with butter or ghee
- Spread prepared cheese on tray
- □ Cool it
- Cut into pieces
- Wrap into butter paper

## Wild Apricot Oil expression









- □ www.k8449r.weebly.com
- □ <u>www.anilrana13014.weebly.com</u>